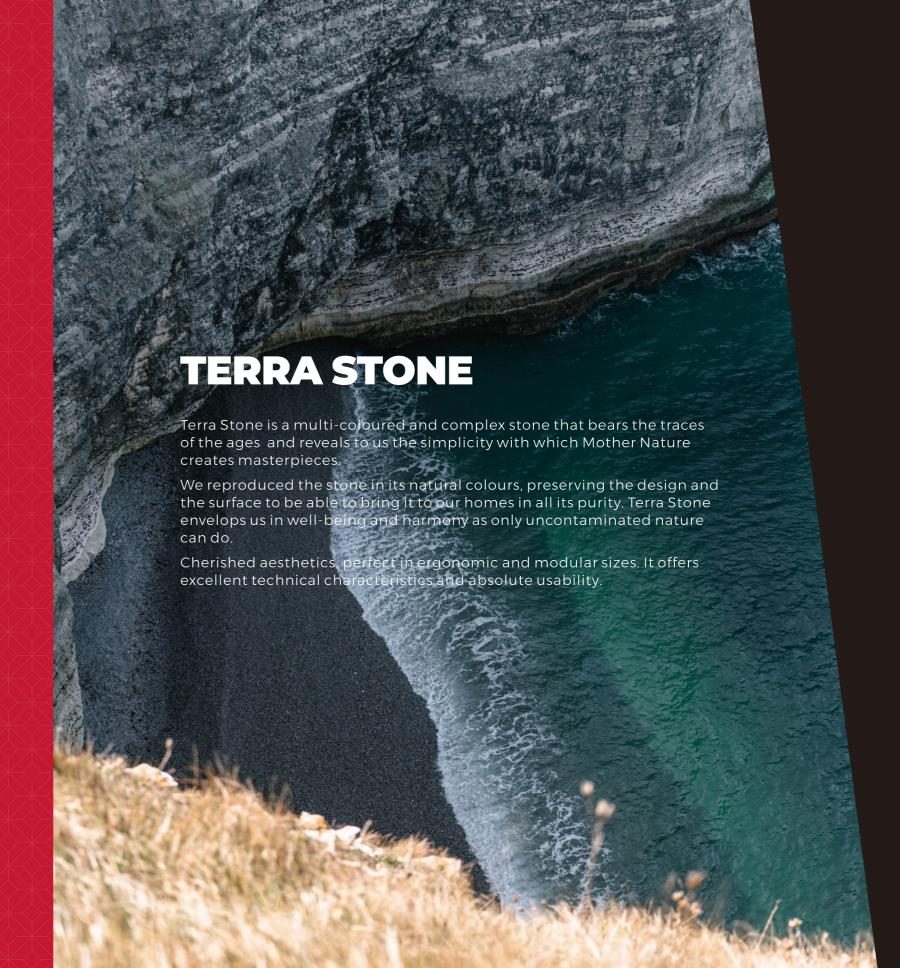



ORNAMENT MARBLE CEMENT STONE WOOD OPUS

TERRA STONE



There is no denying the grandeur of stone.
Be inspired by our collection of stone designs,
exclusively created to bring elegance and
beauty to your home.











SURFACES

APPLICATIONS

Interior Exterior Wall Floor Residential Light Commercial Pool





Please note: tile patterns are random and may not represent exactly as shown in the photo.



TERRA STONE
LIGHT

SURFACESSurfacetec

APPLICATIONS
Interior
Exterior
Wall
Floor
Residential

Light Commercial
Pool

66
24
TWENTY-FOUR
RANDOM FACES
60x60cm





Please note: tile patterns are random and may not represent exactly as shown in the photo.

66
TERRASTONE
LIGHT

FORMATS 60x120CM 60x60CM 30x60CM 30x30CM

SURFACESSurfacetec

APPLICATIONS
Interior
Exterior
Wall
Floor
Residential
Light Commercial
Pool

66 48 FORTY-EIGHT RANDOM FACES 30x60cm 66
TERRA STONE
LIGHT

FORMATS 60x120CM 60x60CM 30x60CM 30x30CM

SURFACESSurfacetec

APPLICATIONS
Interior
Exterior
Wall
Floor
Residential
Light Commercial
Pool

96
NINETY-SIX
RANDOM FACES



Please note: tile patterns are random and may not represent exactly as shown in the photo.















 $Please \ note: tile\ patterns\ are\ random\ and\ may\ not\ represent\ exactly\ as\ shown\ in\ the\ photo.$



SURFACESSurfacetec

APPLICATIONS
Interior
Exterior
Wall
Floor
Residential
Light Commercial
Pool









SURFACESSurfacetec

APPLICATIONS
Interior
Exterior
Wall
Floor
Residential
Light Commercial
Pool





Please note: tile patterns are random and may not represent exactly as shown in the photo.



Please note: tile patterns are random and may not represent exactly as shown in the photo.

66 TERRA STONE IVORY

FORMATS 60x120CM

60x120CM 60x60CM 30x60CM 30x30CM

SURFACES

Surfacetec

APPLICATIONS

Interior Exterior Wall Floor Residential Light Commercial Pool

FORTY-EIGHT

RANDOM FACES

30x60cm

TERRA STONE IVORY

FORMATS 60x120CM 60x60CM 30x60CM 30x30CM

SURFACES

Surfacetec

APPLICATIONS

Interior
Exterior
Wall
Floor
Residential
Light Commercial
Pool





Please note: tile patterns are random and may not represent exactly as shown in the photo.






TERRA STONE

IVORY

Residue derived from the combustion of organic substances with different neutral colours.





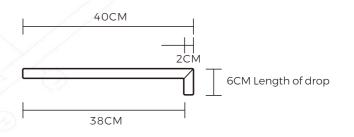


Top Profile - Terra Stone Bullnose



Bullnose 40x60x6CM **□** 2CM

Side Profile – Terra Stone Bullnose



Bullnose 40x60x6CM 2CM






SURFACES

Surfacetec

APPLICATIONS

Interior
Exterior
Wall
Floor
Residential
Light Commercia





Please note: tile patterns are random and may not represent exactly as shown in the photo.



Please note: tile patterns are random and may not represent exactly as shown in the photo.




SURFACES

Surfacetec

APPLICATIONS
Interior
Exterior
Wall
Floor
Residential
Light Commercial







Please note: tile patterns are random and may not represent exactly as shown in the photo.

66
TERRASTONE
CINDER

FORMATS 60x120CM 60x60CM 30x60CM 30x30CM

SURFACES

APPLICATIONS
Interior
Exterior
Wall
Floor
Residential
Light Commercial
Pool

66 48 FORTY-EIGHT RANDOM FACES 30x60cm 66
TERRA STONE
CINDER
-


FORMATS 60x120CM 60x60CM 30x60CM 30x30CM

SURFACES

APPLICATIONS

Exterior
Wall
Floor
Residential
Light Commercial
Pool






Please note: tile patterns are random and may not represent exactly as shown in the photo.



TERRA STONE CINDER

Sedimentary rock made up of minute fragments of mineral rock whose colouring is linked to the typical elements of an area.















Please note: tile patterns are random and may not represent exactly as shown in the photo.

66 TERRASTONE GRAPHITE

FORMATS 60x120CM 60x60CM 30x60CM 30x30CM

SURFACES

Surfaceted

APPLICATIONS
Interior
Exterior

Wall Floor Residentia

Light Commercia
Pool

66 12 TWELVE RANDOM FACES 60cm x120cm







SURFACES

Surfaceted

APPLICATIONS
Interior
Exterior
Wall
Floor
Residential
Light Commercia

66 24 TWENTY-FOUR RANDOM FACES 60x60cm



Please note: tile patterns are random and may not represent exactly as shown in the photo.



Please note: tile patterns are random and may not represent exactly as shown in the photo.



TERRA STONE

GRAPHITE

FORMATS

60x120CM 60x60CM 30x60CM 30x30CM

SURFACES

Surfacetec

APPLICATIONS

Interior Exterior Wall Floor Residential Light Commercial 66
TERRASTONE
GRAPHITE

FORMATS

60x120CM 60x60CM 30x60CM 30x30CM

SURFACES

Surfacetec

APPLICATIONS

Interior Exterior Wall Floor Residential Light Commerci

66 48 FORTY-EIGHT RANDOM FACES

66 96 NINETY-SIX RANDOM FACES



Please note: tile patterns are random and may not represent exactly as shown in the photo.



TECHNICAL SPECIFICATIONS

TECHNICAL CHARACTERISTIC	STANDARD TEST METHOD	PRESCRIBED VALUES	MANUFACTURER VALUES					
MEASUREMENT & SURFACE APPEARANCE								
LENGTH	EN ISO 10545-2	±0.6%	±0.1%					
WIDTH	EN ISO 10545-2	±0.6%	±0.1%					
THICKNESS	EN ISO 10545-2	±5%	±3%					
TRANSMUTATION	EN ISO 10545-2	±0.5%	±0.2%					
PHYSICAL PROPERTIES								
WATER ABSORPTION	EN ISO 10545-3	≤0.5%	≤0.5%					
BREAKING STRENGTH	EN ISO 10545-4	≥1300N	≥1300N					
MODULUS OF RUPTURE	EN ISO 10545-4	≥35N/mm²	≥35N/mm²					
RESISTANCE TO ABRASION	EN ISO 10545-7	≤205mm³	≤160mm³					
THERMAL EXPANSION COEFFICIENT	EN ISO 10545-8	≤9MK-1	≤7MK-1					
TEMPERATURE SHOCK RESISTANCE	EN ISO 10545-9	NO VISIBLE EFFECT	DURABLE					
FROST RESISTANCE	EN ISO 10545-12	NO VISIBLE EFFECT	ANTI-ICE					
SLIP RESISTANCE, WET PENDULUM TEST METHOD, SLIDER 96	AS 4586-2013/AMDT 1-2017 APPENDIX A	N/A	P4					
CHEMICAL PROPERTIES								
RESISTANCE TO CHEMICALS RESISTANCE TO HOUSEHOLD CHEMICALS AND SWIMMING POOL SALTS	EN ISO 10545-13	MINIMUM GB	PASS					
RESISTANCE TO STAINING	EN ISO 10545-14 when subjected to chemicals	MINIMUM CLASS 3	PASS					

PACKING SPECIFICATIONS

SERIES	SIZES	PCS/CTN	M ² /CTN	M ² /PLT	CTN/PLT	KG/PLT
TERRA STONE	60x120CM	2	1.44	86.4	60	2070
	60x60CM	4	1.44	57.6	40	1240
	30x60CM	8	1.44	57.6	40	1240
	30x30CM	11	0.99	55.44	56	1232
	40x60x6CM	2	0.48	17.28	36	1000
	60x60x2CM	2	0.72	28.8	40	1360
	29.8x29.8CM MOSAIC	11	0.99	51.48	52	1144











